

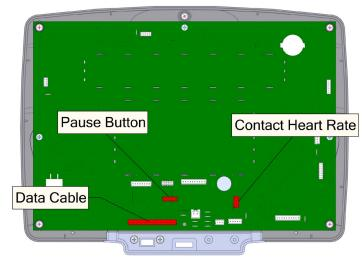
Service Bulletin

D-1 Console Cable Connections

Applies to: D-1 Consoles

Latest Rev.


There are 3 connections that need to be made from the stepmill frame when installing a D1 console, this CSB identifies the locations. The cables are considered part of the frame and are not in the D1 box.



D1 Console PCB

Connections


1. Data Cable Part Number: 050-0161





Service Bulletin

2. Pause Button Part Number: 711-3350-KT



3. Contact Heart Rate Part Number: 050-0324



Attention: If a cable labeled 050-0271 is present, do not connect. Remove this cable from the D1 console and discard.

